

CREDIT RISK IN THE REINSURANCE INDUSTRY

Jo Oechslin, CRO, Munich Re

Monte Carlo, 14 September 2010



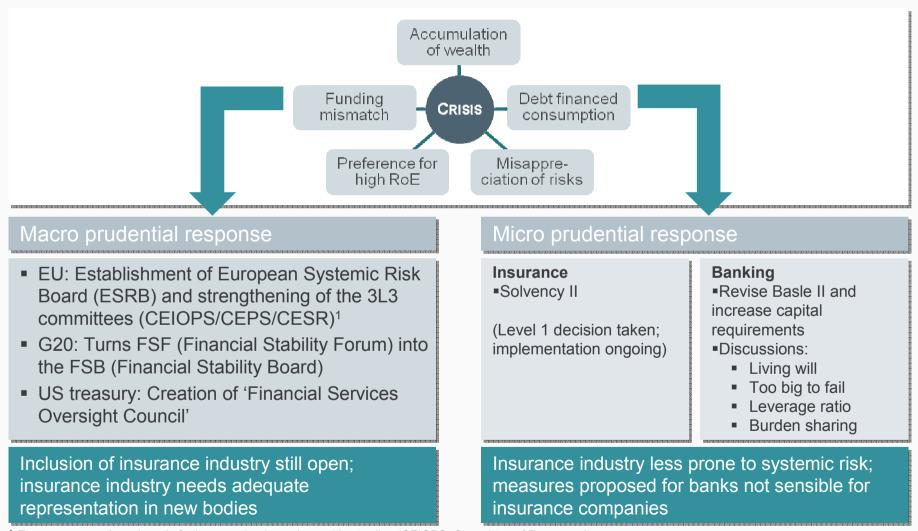


Industry eventually survived crisis relatively unharmed, with notable exceptions

- However, industry threatened by spill-over of regulatory concepts directed to banks
- At times, risk capacity was an issue (sometimes unnoticed)...
- ...but industry was lucky that Solvency II has not been in place at year end 2008
- Uncertainty around Solvency II calibration has recently depressed insurance sector...
- ...but finally there are some good news: QIS5 calibration looks more reasonable than what could be expected
- Future earnings potential under pressure due to lower investment income insurance companies again in search for yield enhancement
- Industry still too dependent on banking industry government debt an increasing concern



Overview on current regulatory activities



European supervisory boards for insurers, banks and securities trading (CEIOPS: Committee of European Insurance and Occupational Pensions Supervisors, CEPS: Centre for European Policy Studies, CESR: Committee of European Securities Regulators).

Macro-prudential response

Geneva Association study on systemic risk in insurance



Criteria for systemic relevance

FSB criteria

- Size: "The volume of the financial services provided by the individual component of the financial system"
- Interconnectedness:
 "Linkages with other components of the system"
- Substitutability: "The extent to which other components of the system can provide the same services in the event of a failure"

IAIS Addition

 Timing: Allowing for the fact that systemic insurance risk does not typically generate immediate shock effects, but plays out over a longer time horizon

Conclusions of GA study

- Criteria should be applied to activities, not to institutions
- Only few activities of insurance groups are systemically relevant
 - Derivatives activities (incl. CDS writing) on non-insurance balance sheets
 - Mis-management of short-term funding raised through securities lending and commercial paper
- Insurer wind-ups are stable processes that do not pose a systemic risk
- 5 measures recommended
 - 1. Implement comprehensive, integrated and principles-based supervision of insurance groups
 - 2. Strengthen liquidity risk management
 - 3. Enhanced regulation of Financial Guarantee Insurance
 - 4. Establish macro-prudential monitoring with appropriate insurance representation
 - 5. Strengthen risk management practices

Macro-prudential response Credit risk in the reinsurance sector



CDS of major reinsurers¹ 12001000800600400200820092010

- CDS spreads of reinsurers during crisis have been driven by a variety of risks, of which one may be credit risk.
- CDS spreads can be distorted by lack of liquidity

Reinsurers credit spreads varied widely in crisis, but not always driven by credit risk

"Hidden dangers" (past and future)

- Reinsurers sometimes considered as "naive capacity" for credit risk, specifically in times of crisis. Examples:
 - Structured credit
 - Financing transactions
 - Leveraged buy-out
 - Fronting
 - Etc.

- Importing of credit risk through banking exposures
- Lower investment yields may bring yield enhancement strategies back on the agenda

Many hidden dangers and temptations to resist

¹ Source: Bloomberg (1.1.2008–27.07.2010). Universe: Munich Re, Berkshire, Hannover Re, Scor, Swiss Re, XL Re.

Micro-prudential response Solvency II brings more discipline to the insurance industry

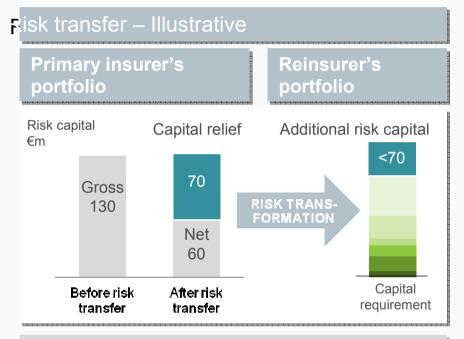


Solvency II acts as a catalyst... ...to resolve some old industry issues **Example: Primary life insurance** Issue: Long-term guarantees and options often not properly priced and hedged Solvency II: Requires capital for mismatch; demonstrates where return is insufficient for risk taken Solution: Improving ALM, product design **Example: Reinsurance** Issue: Reinsurance programmes not always optimal in olvency terms of risk transfer Solvency II: Reinsurance matters for capital requirements Solution: Impact of reinsurance structures can be Solutions to measured and optimised these issues **Example: Investments** Issue: Insufficient profitability of underwriting compensated by taking high investment risks Solvency II: Risk capacity places limit on this strategy Solution: Focusing on profitable underwriting

Solvency II brings more discipline to the industry

Micro-prudential response

Solvency II to fully crystallize the value of the reinsurance Munich RE 差 business model

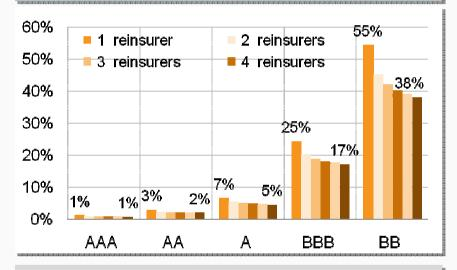


Diversification of reinsurers is higher due to

- Number of individual risks
- Geographical spread (global business model)
- Product and line of business mix

Well-diversified reinsurers will benefit from Solvency II

Deduction on capital relief for the counterparty default risk¹



- Explicit consideration of reinsurance credit risk through a deduction from capital relief
- Example: Capital relief from a reinsurance treaty with only one AA-rated reinsurer greater than with a panel of six A-rated reinsurers

Financial strength to provide a clearer competitive edge

¹ Graph based on Consultation Paper No. 51: SCR standard formula – further advice on the counterparty default risk module A.9.

First real test for Munich Re's risk management frameworks after 2002-2003 crisis



ERM developments at Munich Re

Development and implementation

Strategic decision taken after 2002–2003 crisis:

- Redesign of investment strategy to reduce dependency on capital markets; state-of-the-art ALM implemented
- Sustainable profitability achieved in core businesses
- Central ERM teams established under CRO leadership (2004); risk governance/measurement/ reporting strengthened

Reality check

- Subprime crisis in 2007 and subsequent capital market crisis in 2008 constitute an extremely taxing environment
- First real test of ERM framework
- Highlights the importance of risk management in its original role – in addition to the business enabler

Evaluation and enhancements

- Efforts around ERM have prevented Munich Re from the worst in this crisis
- Strengthens position of ERM teams
- Identification of areas for improvements ongoing

2002 crisis has triggered necessary developments of ERM

Strengthening country risk management in light of EU sovereign debt crisis



| ,,,,,,,,,,,,,,,,,,,,,,,,,,,,,,,,,,,,,,, | Measures being considered |
|---|---|
| County limit system | Agency ratings complemented with market parameters (like with corporate debt) Limits for previously unlimited countries (e.g. AAA countries) |
| Investment benchmarks | Consideration of asset classes as alternative to government bonds Challenging traditional benchmarks, since higher leveraged countries have over-proportional weight in index |
| Scenario analysis | In-depth analysis of existential scenarios Quantitative assessment of these scenarios, considering likely policy reaction Evaluate potential risk mitigating measures (risk / return trade-off) |
| Strategic considerations | Assess current M&A strategy in respect of country risk Development of strategies for a potential country default, considering the legal setup and the nature of the business of the respective entities Assessment of potential expropriation scenarios |

European sovereign debt crisis have triggered changes at MR risk setup

Munich RE 差

Historical Analysis: Munich Re managed three major economic crises in Germany in the 20th century

| | conomic environment | mpact on Munich Re |
|--|---|--|
| Hyper- inflation 1922/23 | Default of German government and corporate bonds Depreciation of saving accounts and life insurance policies Collapse of economic life (salary depreciation, increasing unemployment) | Initially, claims inflation leading to high combined ratios, subsequently new contract conditions introduced (e.g. interim premium adjustments) Munich Re investments only partially affected due to foreign participations and real estate Strong competitive position of Munich Re due to available capacity |
| World economic crisis 1929–32 | Decreasing turnover of companies Crash in stock markets and high corporate default rates Protectionist trade policy High unemployment rates | Drop in premium by 25% High losses in credit and life insurance Positive claims development Overall positive and relatively stable returns in each year |
| Monetary reform 1948 | Increased money supply and subsequent inflation in Germany (Reichsmark) Default of German government and corporate bonds 90% depreciation of private pension policies | Munich Re suffered losses due to the depreciation of Reichsmark Rebuilding of foreign business accelerated by rapid setup of the DM opening balance sheet Financial strength was re-established within three years (e.g. premium increase by 30%) |

Munich Re successful in mastering prior crises, but current situation requires analysis of further scenarios